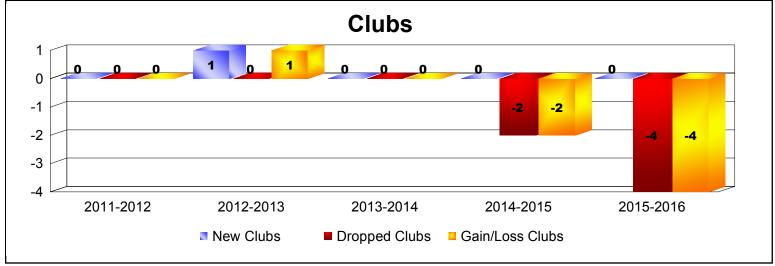
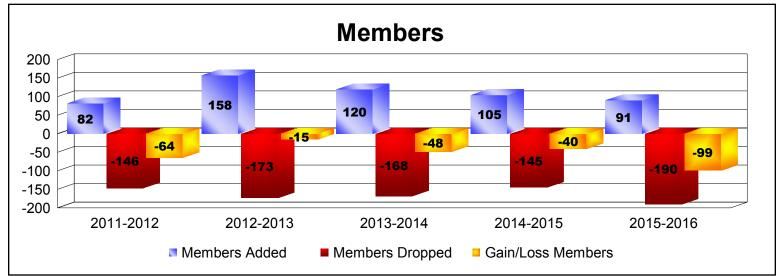
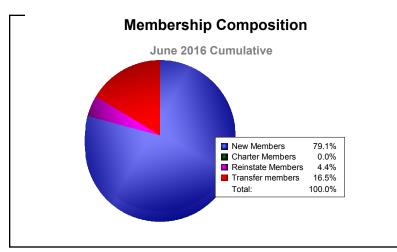
District 19 B

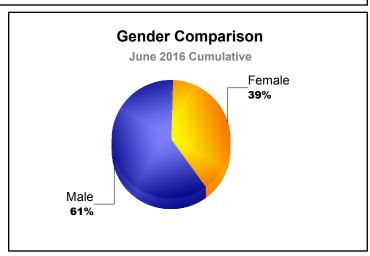
As of June 2016 Cumulative

Year	New Clubs	Dropped Clubs	Gain/ Loss Clubs	New Members	Charter Members	Reinstate Members	Transfer Members	Total Member Added	Total Members Dropped	Gain/ Loss Members
2011-2012	0	0	0	61	9	9	3	82	-146	-64
2012-2013	1	0	1	113	24	9	12	158	-173	-15
2013-2014	0	0	0	101	3	4	12	120	-168	-48
2014-2015	0	-2	-2	84	5	3	13	105	-145	-40
2015-2016	0	-4	-4	72	0	4	15	91	-190	-99
Average	0	-1	-1	86	8	6	11	111	-164	-53









MBR0065 Page 1 of 1 9/15/2016 10:46:08AM